

# WWW.SEALSPRAYFOAM.COM

5717 Salmen Street New Orleans, LA 70123 USA Tel: 504-734-1315

The attached test report applies to Seal Spray Foam Part # SEAL1



# SEAL SPRAY FOAM FIRE TEST REPORT

#### **SCOPE OF WORK**

ASTM E84 TESTING ON SEAL SPRAY FOAM 1, INSULATING FOAM

(This report has been updated for Seal Spray Foam products. Seal Spray Foam products are private labeled by Foam Sealant Technologies)

## **REPORT NUMBER**

104165034SAT-001

#### **TEST DATE**

11/27/19

# **ISSUE DATE**

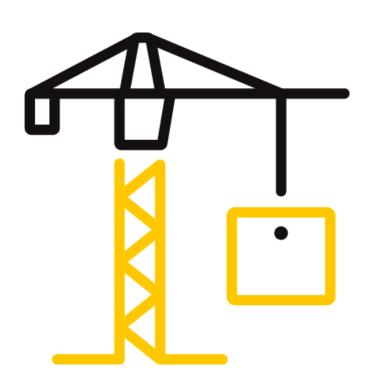
11/27/19

# **PAGES**

11

#### **DOCUMENT CONTROL NUMBER**

RT-R-AMER-Test-2780 (9/19/18) © 2017 INTERTEK





Telephone: 210-635-8100 Facsimile: 210-635-8101 www.intertek.com/building

#### TEST REPORT FOR SEAL SPRAY FOAM

Report No.: 104165034SAT-001

Date: 11/27/19

#### **REPORT ISSUED TO**

# **Seal Spray Foam** 5717 Salmen Street New Orleans, LA 70123

#### **SECTION 1**

#### **SCOPE**

Intertek Building & Construction (B&C) was contracted by Seal Spray Foam, 5717 Salmen Street New Orleans, LA 70123, to evaluate the flame spread and smoke developed properties of Seal Spray Foam 1, Insulating Foam. Testing was conducted at the Intertek B&C test facility in Elmendorf, Texas. Results obtained are tested values and were secured by using the designated test method(s). A summary of test results and the complete graphical test data is reported herein.

This report does not constitute performance certification of this product nor an opinion or endorsement by this laboratory. Intertek B&C will service this report for the entire test record retention period. The test record retention period ends four years after the test date. Test records, such as detailed drawings, datasheets, representative samples of test specimens, or other pertinent project documentation, will be retained for the entire test record retention period.

# **SECTION 2**

#### SUMMARY OF TEST RESULTS

**Specimen I.D.:** Seal Spray Foam 1, Insulating Foam

#### **ASTM E84 Test Results**

FLAME SPREAD INDEX	SMOKE DEVELOPED INDEX
15	150

<sup>\*</sup>See Section 8 for additional information and commentary

# For INTERTEK B&C:

TITLE:

Technician II

Title:

Technician II

Title:

Signature:

Date:

11/27/19

REVIEWED BY:

Servando Romo

Project Engineer

Signature:

11/27/19

DATE:

11/27/19

This report is for the exclusive use of Intertek's Client and is provided pursuant to the agreement between Intertek and its Client. Intertek's responsibility and liability are limited to the terms and conditions of the agreement. Intertek assumes no liability to any party, other than to the Client in accordance with the agreement, for any loss, expense or damage occasioned by the use of this report. Only the Client is authorized to permit copying or distribution of this report and then only in its entirety. Any use of the Intertek name or one of its marks for the sale or advertisement of the tested material, product or service must first be approved in writing by Intertek. The observations and test results in this report are relevant only to the sample(s) tested. This report by itself does not imply that the material, product, or service is or has ever been under an Intertek certification program.

Version: 9/19/18 Page 2 of 11 RT-R-AMER-Test-2780



Telephone: 210-635-8100 Facsimile: 210-635-8101 www.intertek.com/building

#### TEST REPORT FOR SEAL SPRAY FOAM

Report No.: 104165034SAT-001

Date: 11/27/19

#### **SECTION 3**

#### **TEST METHOD**

The specimen was evaluated in accordance with the following:

**ASTM E84-19b**, Standard Test Method for Surface Burning Characteristics of Building Materials

#### **SECTION 4**

#### **MATERIAL SOURCE/INSTALLATION**

The test specimen was submitted to Intertek directly from the client. Samples were not independently selected for testing. Intertek has not verified the composition, manufacturing techniques or quality assurance procedures. The specimen, identified as Seal Spray Foam Spray Foam Insulation, was received in good order at the Evaluation Center on 11/5/19.

#### **SECTION 5**

## **LIST OF OBSERVERS**

NAME	COMPANY
Darrell Gonzales	Intertek B&C
Bernard Toscano	Intertek B&C

#### **SECTION 6**

#### **TEST PROCEDURE**

This report describes the results of testing conducted in accordance with ASTM E84-19b; Standard Test Method for Surface Burning Characteristics of Building Materials. The test method is for comparative surface burning behavior of building materials by determining a flame spread index (FSI) and a smoke developed index (SDI). This test is generally applicable to exposed surfaces, such as finish materials for ceilings or walls, provided that the material or assembly of materials, by its own structural quality or the manner in which it is tested and intended for use, is capable of supporting itself in position or being supported during the test period.

"The use of supporting materials on the underside of the test specimen has the ability to lower the flame spread index from those which might be obtained if the specimen could be tested without such support. These test results do not necessarily relate to indices obtained by testing materials without such support. Testing of materials that melt, drip, or delaminate to such a degree that the continuity of the flame front is destroyed, results in low flame spread indices

Version: 9/19/18 Page 3 of 11 RT-R-AMER-Test-2780



Telephone: 210-635-8100 Facsimile: 210-635-8101 www.intertek.com/building

#### TEST REPORT FOR SEAL SPRAY FOAM

Report No.: 104165034SAT-001

Date: 11/27/19

that do not relate directly to indices obtained by testing materials that remain in place." – ASTM E84-19b Sections 1.4-1.5

The purpose of the method is to determine the relative burning behaviour of the material by observing the flame spread along the specimen. Flame spread and smoke developed index are reported. However, there is not necessarily a relationship between these two measurements.

# **SECTION 6 (Continued)**

#### **TEST PROCEDURE**

It is the expressed intent of the test method to provide only comparative measurements of surface flame spread and smoke density of the tested material against measurements for select grade red oak flooring and fiber-cement board when tested under specific fire exposure conditions. The test method exposes a nominal 24-ft (7.32-m) long by 20-in. (508-mm) wide test specimen to a controlled air flow and flaming fire exposure adjusted to produce a specific flame spread distance vs time calibration using select grade red oak flooring.

The test method does not provide information regarding heat transmission through the tested surface, the effect of aggravated flame spread behaviour resulting from the proximity of combustible walls and ceilings, or the classification or definition of materials as non-combustible using flame spread index alone.

This standard should be used to measure and describe the properties of materials, products, or assemblies in response to heat and flame under controlled laboratory conditions and should not be used to describe or appraise the fire hazard or fire risk of materials, products, or assemblies under actual fire conditions. However, results of this test may be used as elements of a fire risk assessment which takes into account all of the factors which are pertinent to an assessment of the fire hazard of a particular end use.

There were no deviations from the requirements prescribed in ASTM E84.

Version: 9/19/18 Page 4 of 11 RT-R-AMER-Test-2780



Telephone: 210-635-8100 Facsimile: 210-635-8101 www.intertek.com/building

# **TEST REPORT FOR SEAL SPRAY FOAM**

Report No.: 104165034SAT-001

Date: 11/27/19

#### **SECTION 7**

# **TEST SPECIMEN DESCRIPTION**

MANUFACTURER*	Seal Spray Foam	
SPECIMEN DESCRIPTION*	Not Provided	
PREP DETAILS	The assembly was prepared, and the product applied by John Nicholas of Perceptive Solutions on 11/23/2019 at the Intertek Elmendorf location	
CONDITIONING TIME	4 days	
SPECIMEN LENGTH	24 ft. (Three 8ft long sections)	
SPECIMEN WIDTH	4 in.	
THICKNESS	2 in. (nominal)	
TOTAL WEIGHT	101 lbs. (Foam applied on constructed substrate)	
COLOR	Yellow	
ADHESIVE/COVERAGE RATE	N/A	
SIDE TO FLAME*	Foam side	
SUPPORT USED*	None	
MOUNTING METHOD	Standard	
SUBSTRATE USED*	0.25 in. thick cement board. Two 1-in. aluminum angles were fastened at the center of the two-foot-wide substrate to form a 4-in opening for the application of the 1-Foam product.	
CEMENT BOARD	1/4 in. thick fiber cement board was placed on top of the sample.	

<sup>\*</sup>From the client's material description and/or instructions

**Note:** Specimens were conditioned as per the requirements of Section 6.4 of ASTM E84-19a.

Version: 9/19/18 Page 5 of 11 RT-R-AMER-Test-2780



Telephone: 210-635-8100 Facsimile: 210-635-8101 www.intertek.com/building

# **TEST REPORT FOR SEAL SPRAY FOAM**

Report No.: 104165034SAT-001

Date: 11/27/19

# **SECTION 8**

# **TEST RESULTS**

TEST RESULTS	
Test Date	11/27/19
Test Operator	Darrell Gonzales
Flame Spread Index (FSI)	15
Smoke Developed Index (SDI)	150

TEST DATA	
FSI (unrounded)	15.6
SDI (unrounded)	148.12
FS * Time Area (Ft * Min)	30.4
Smoke Area (% * Min)	118.5
Total Fuel Burned (Cubic Ft.)	41.74
Max Flame Front Advance (Ft.)	3.1
Time to Max Flame Front (sec)	34
Max Temp At Exposed T/C (°F)	487
Time To Max Temp (sec)	600

TEST OBSERVATIONS	
Observations After the Test:	
0 – 4 ft.	The specimen was consumed.
4 – 8	The sample was heavily charred and cracked.
8 - 11	The sample was lightly cracked.
11 - 24	The sample was heavily discolored

Version: 9/19/18 Page 6 of 11 RT-R-AMER-Test-2780



Telephone: 210-635-8100 Facsimile: 210-635-8101 www.intertek.com/building

#### TEST REPORT FOR SEAL SPRAY FOAM

Report No.: 104165034SAT-001

Date: 11/27/19

## **SECTION 8 (Continued)**

# **TEST RESULTS**

#### **COMMENTARY ON CLASSIFICATION**

Neither ASTM E84 nor UL 723 include classification criteria for the results obtained from testing. The International Building Code® (IBC), NFPA 101: Life Safety Code® (NFPA 101), and NFPA 5000: Building Construction and Safety Code® (NFPA 5000) all describe a set of classification criteria required for interior wall and ceiling finish materials based on Flame Spread Index and Smoke Developed Index when tested in accordance with ASTM E84 or UL 723. The classification criteria for all three model codes is the same:

Class	Flame Spread Index	Smoke Developed Index
А	0-25	0-450
В	26-75	0-450
С	76-200	0-450

Note that classification under this scheme for interior wall and ceiling finishes does not strictly apply to all products or materials tested in accordance with ASTM E84 or UL 723 because not all products or materials are recommended or suitable for use as interior wall or ceiling finish materials in buildings, regardless of the surface burning characteristics. Consult with the product manufacturer and the local authority having jurisdiction (AHJ) regarding specific applications of a given product or material.

Version: 9/19/18 Page 7 of 11 RT-R-AMER-Test-2780



Telephone: 210-635-8100 Facsimile: 210-635-8101 www.intertek.com/building

# **TEST REPORT FOR SEAL SPRAY FOAM**

Report No.: 104165034SAT-001

Date: 11/27/19

# **SECTION 9**

# **PHOTOGRAPHS**



Photo No. 1
Exposed Surface of the Test Specimen (Pre-test)



Telephone: 210-635-8100 Facsimile: 210-635-8101 www.intertek.com/building

# **TEST REPORT FOR SEAL SPRAY FOAM**

Report No.: 104165034SAT-001

Date: 11/27/19



Photo No. 2
Unexposed Surface of the Test Specimen (Pre-test)

# **SECTION 9 (Continued)**

# **PHOTOGRAPHS**



Photo No. 3
Unexposed Surface of the Test Specimen (Post-test)



Telephone: 210-635-8100 Facsimile: 210-635-8101 www.intertek.com/building

# **TEST REPORT FOR SEAL SPRAY FOAM**

Report No.: 104165034SAT-001

Date: 11/27/19

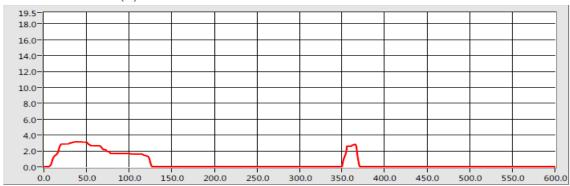


Photo No. 4
Exposed Surface of the Test Specimen (Post-test)

# **SECTION 10**

# **GRAPHS**

# FLAME SPREAD (ft)



**Graph No. 1 - Flame Spread Distance Versus Time** 

Version: 9/19/18 Page 10 of 11 RT-R-AMER-Test-2780



Telephone: 210-635-8100 Facsimile: 210-635-8101 www.intertek.com/building

# **TEST REPORT FOR SEAL SPRAY FOAM**

Report No.: 104165034SAT-001

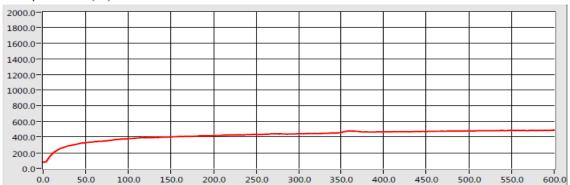
Date: 11/27/19

# Smoke (%A)



**Graph No. 2 – Light Obscuration Versus Time** 

#### Temperature (°F)



**Graph No. 3 – Tunnel Air Temperature Versus Time** 

# **SECTION 11**

#### **REVISION LOG**

REVISION #	DATE	PAGES	REVISION
0	11/27/19	N/A	Original Report Issue